### The 2021 State Latino GDP Report

### An Economic and Demographic Profile of Florida

**September 14, 2021** 



Center for the Study of Latino Health and Culture

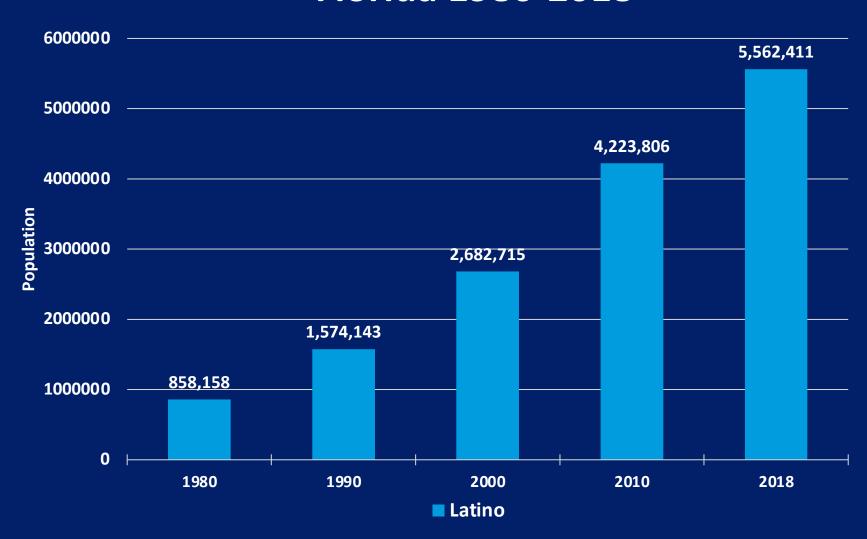


# Present: How Do Latinos Support the Florida Economy?



• 858,158 in 1980







- 858,158 in 1980
- 5.6 million in 2018



- 858,158 in 1980
- 5.6 million in 2018
- 548.2% growth 1980-2018

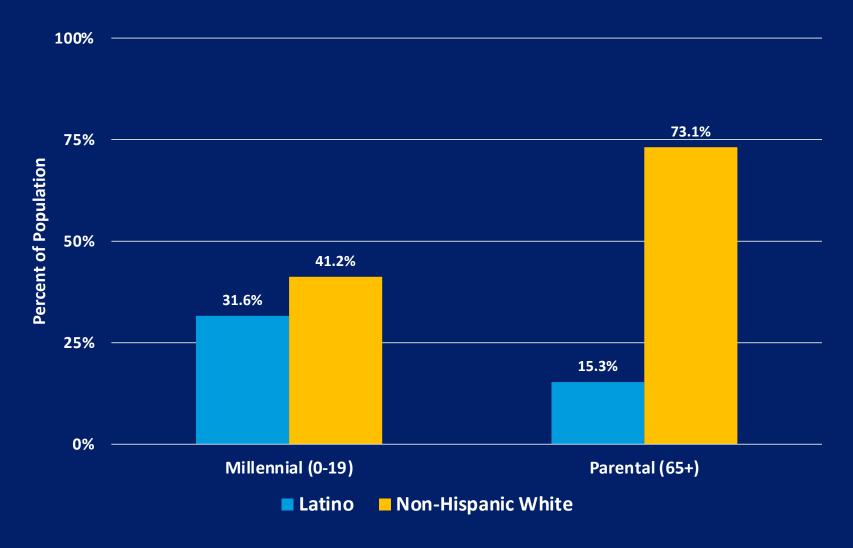


## Younger NH Whites, Older NH Whites, Florida 2018

- Elderly- majority are NH White
- Youth
  - Majority Not White
  - -1/3 Latino



### Millennial and Parental Age, Latino and Non-Hispanic White, Florida 2018



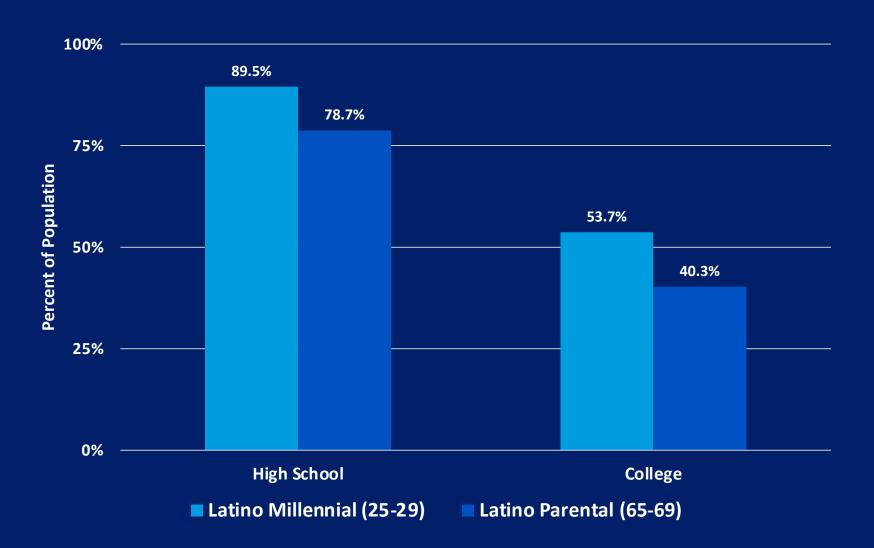


## Educational Increase, Latino Millennials over Latino Parental Generation, Florida 2018

- Higher percent are high school graduates
- Higher percent attending college



### Latino High School and Latino College Attendance, Millennial and Parental Generation, Florida 2018



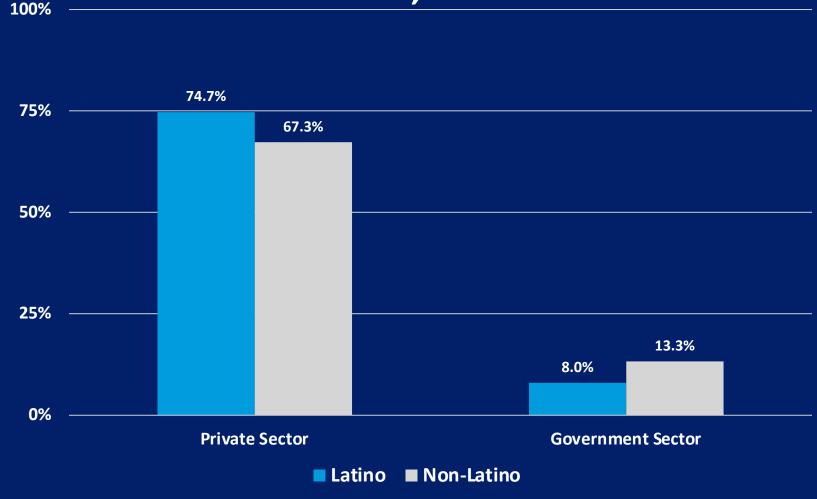


#### Self Sufficiency in Employment, Florida 2018

- Private sector employment—Latinos are higher percentage
- Public sector—Latinos are a lower percentage



# Self-Sufficiency – Private Sector And Government Sector Employment, Latino and Non-Latino, Florida 2018





#### Healthy Profile, United States, 2018

- Top 5 causes of death
  - 1. Heart Disease
  - 2. Cancer
  - 3. Unintentional Injuries
  - 4. Chronic Lower Respiratory Disease
  - 5. Stroke

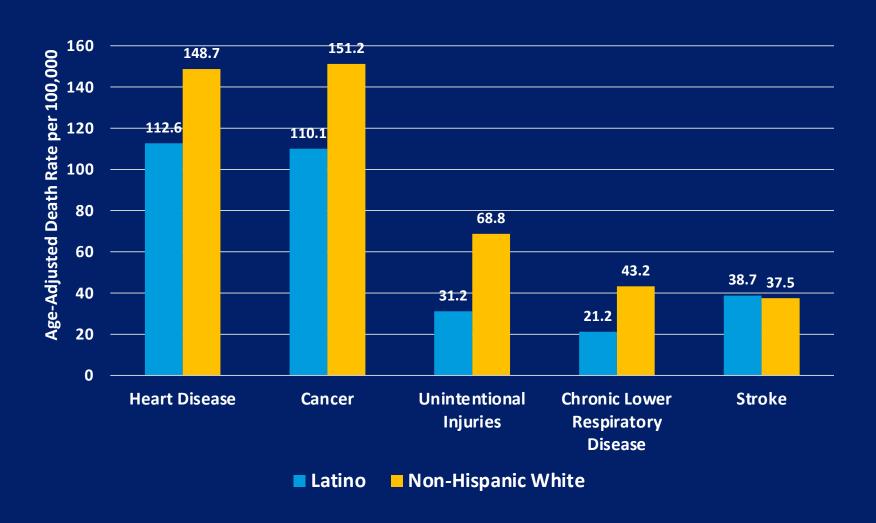


#### Healthy Profile, Florida 2018

- Top 4 causes of death-Latinos have lower ageadjusted mortality rate than NH White (heart disease, cancer, unintentional injuries and chronic lower respiratory disease)
- Stroke is about 3% higher in Latinos than NH White



### Age-Adjusted Death Rates, Latino and Non-Hispanic White, Florida 2018



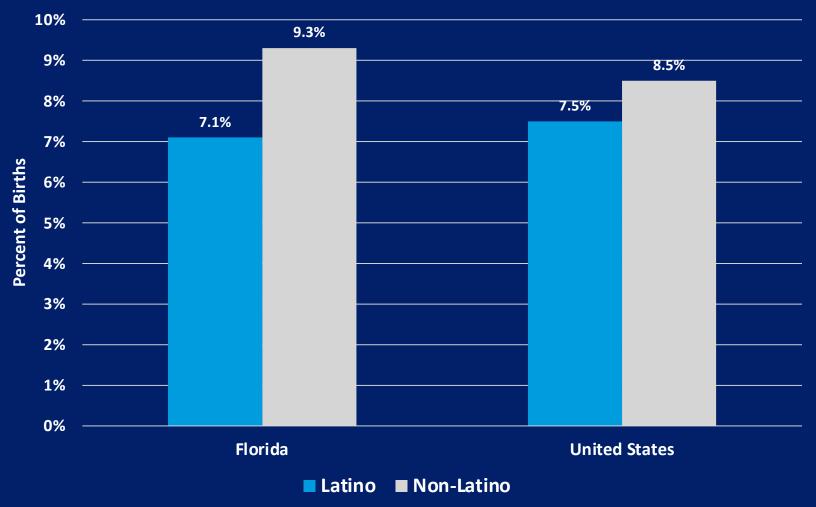


#### Healthy Profile, Florida 2018

Low birth weight babies-Latinos have a lower percentage than non-Latinos



## Healthy Babies – Percent Born with Low Birth Weight, Latino and Non-Latino, Florida and United States 2018



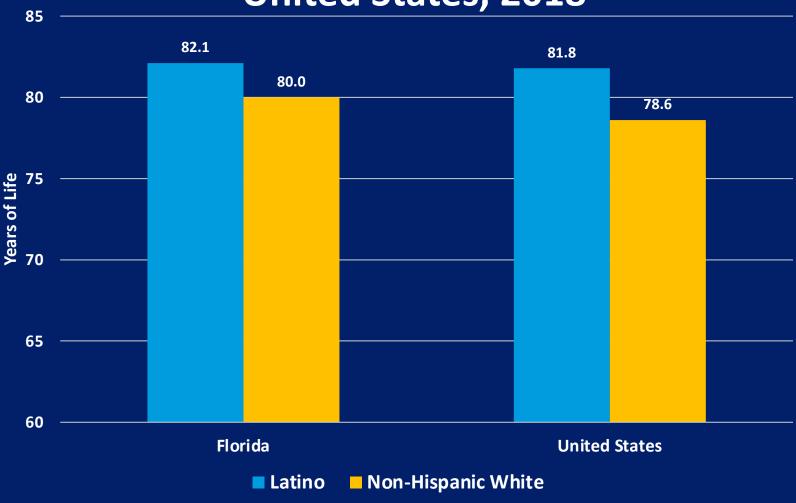


#### Healthy Profile, Florida 2018

- Top 4 causes of death-Latinos have lower ageadjusted mortality rate than NH White
- Low birth weight babies-Latinos have lower percentage than non-Latinos
- Life expectancy-Latinos have higher years of life expectancy than NH White



# Healthy Profile – Life Expectancy, Latino and Non-Hispanic White, Florida and United States, 2018





## 2021 How do Latinos Support the Florida Economy?

- Population growth
- Rising high school graduates
- Rising college attendees
- Private sector employment
- Healthy profile
- Long life expectancy



# Future How Will Latinos Support the Florida Economy?



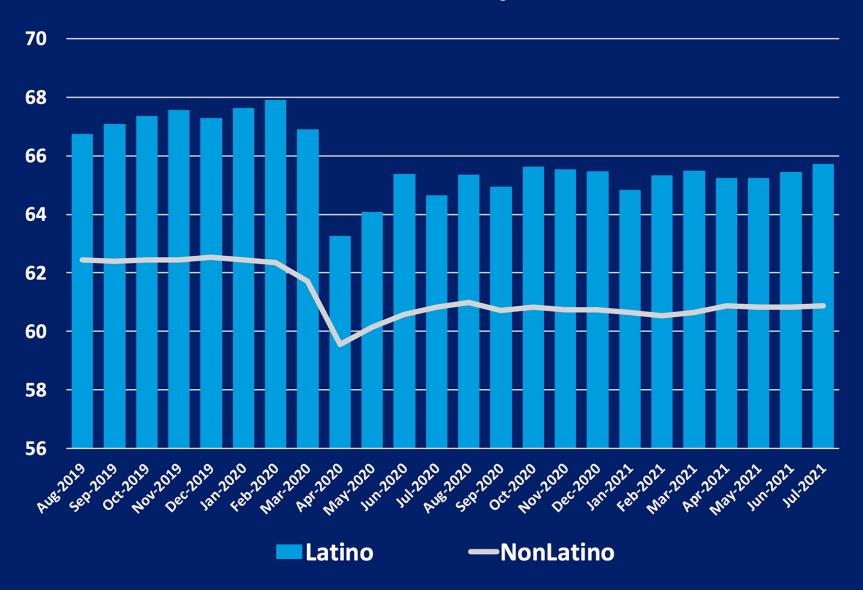
## Latinos Rise to COVID's Challenge: 2020-2021

#### **Latinos Rise to COVID's Challenge**

Labor Force Recovery



#### **Labor Force Participation Rate**



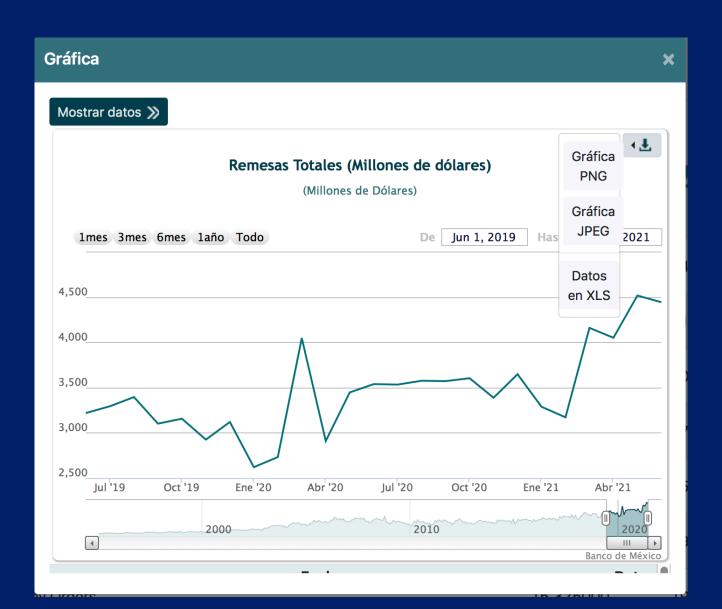


#### Latinos Rise to COVID's Challenge

- Labor Force Recovery
- Helping Hand for Others



#### Remittances to Mexico, 2019-2021



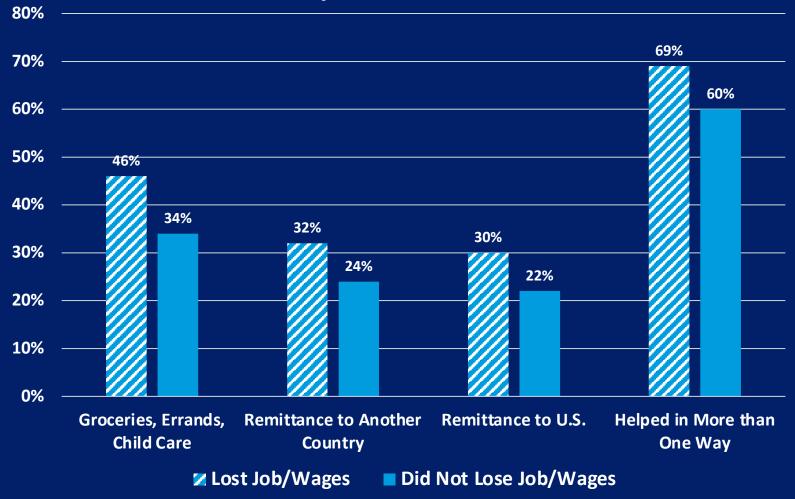


#### Remittances to Mexico, 1995-2021





# Latinos Help Family or Friends: Latinos who lost jobs vs. Latinos who did not lose jobs/wages, U.S., March 2021





#### Latinos Rise to COVID's Challenge

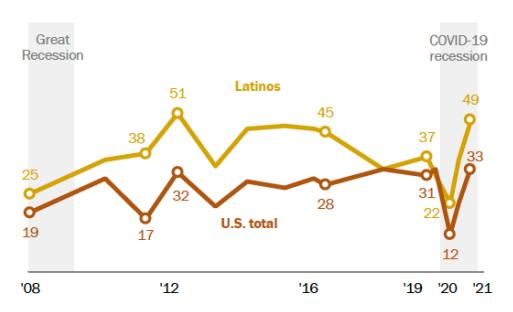
- Labor Force Recovery
- Helping Hand for Others
- Optimism



#### Latino Optimism, 2008-2021

### Satisfaction with the nation's direction among Latinos, all U.S. adults rises sharply in 2021

% of Latino adults saying they are satisfied with the way things are going in this country today



Note: Shaded areas mark Great Recession, which ran from December 2007 to June 2009, and the current recession, which started in February 2020, as defined by the National Bureau of Economic Research.

Source: National Survey of Latinos conducted March 15-28, 2021. "For U.S. Latinos, COVID-19 Has Taken a Personal and Financial Toll"

PEW RESEARCH CENTER



## Latinos Rise to COVID's Challenge: 2020-2021

Confidence

**Optimism** 

Resilience